SIEMENS

Data sheet

3SU1400-1AA10-1CA0



Contact module with 1 contact element, 1 NC, screw terminal, for front plate mounting, Minimum order quantity 5 or a multiple of this

product brand name	SIRIUS ACT
product designation	Contact module
product type designation	3SU1
General technical data	
product function positive opening	Yes
insulation voltage rated value	500 V
degree of pollution	3
type of voltage	
 of the operating voltage 	AC/DC
of the input voltage	AC/DC
surge voltage resistance rated value	6 kV
protection class IP	
 of the enclosure 	IP40
of the terminal	IP20
shock resistance	
• acc. to IEC 60068-2-27	Sinusoidal half-wave 50g / 11 ms
 for railway applications acc. to DIN EN 61373 	Category 1, Class B
vibration resistance	
• acc. to IEC 60068-2-6	10 500 Hz: 5g
 for railway applications acc. to DIN EN 61373 	Category 1, Class B
operating frequency maximum	3 600 1/h
mechanical service life (switching cycles) typical	10 000 000
electrical endurance (switching cycles) typical	10 000 000
thermal current	10 A
reference code acc. to IEC 81346-2	S
continuous current of the C characteristic MCB	10 A
Substance Prohibitance (Date)	01.10.2014 00:00:00
operating voltage	
• at AC	
— at 50 Hz rated value	5 500 V
— at 60 Hz rated value	5 500 V
 at DC rated value 	5 500 V
Power Electronics	
contact reliability	One maloperation per 100 million (17 V, 5 mA), one maloperation per 10 million (5 V, 1 mA)
Auxiliary circuit	
design of the contact of auxiliary contacts	Silver alloy
number of NC contacts for auxiliary contacts	1

Web: https://www.bolenscontrol.com/ - Phone: (800) 658-5241 - Email: sales@bolenscontrol.com

- legaing avitabing	٥
lagging switching	0
number of NO contacts for auxiliary contacts	0
• leading contact	0
operational current at AC-12	
at 24 V rated value	10 A
at 48 V rated value	10 A
at 110 V rated value	10 A
 at 230 V rated value 	8 A
at 400 V rated value	8 A
operational current at AC-15	
at 24 V rated value	6 A
at 48 V rated value	6 A
 at 110 V rated value 	6 A
at 230 V rated value	6 A
 at 400 V rated value 	3 A
at 500 V rated value	1.4 A
operational current at DC-12	
at 24 V rated value	10 A
at 48 V rated value	5 A
at 10 V rated value	2.5 A
at 230 V rated value	1 A
at 400 V rated value	0.3 A
at 500 V rated value	0.3 A
operational current at DC-13	0.0 A
• at 24 V rated value	3 A
• at 48 V rated value	1.5 A
at 110 V rated value	0.7 A
at 230 V rated value	0.3 A
• at 400 V rated value	0.1 A
at 500 V rated value	0.1 A
Connections/ Terminals	
type of electrical connection	screw-type terminals
type of connectable conductor cross-sections	
 solid with core end processing 	2x (0.5 0.75 mm²)
 solid without core end processing 	2x (1.0 1.5 mm²)
 finely stranded with core end processing 	2x (0.5 1.5 mm²)
 finely stranded without core end processing 	2x (1,0 1,5 mm²)
at AWG cables	2x (18 14)
tightening torque with screw-type terminals	0.8 0.9 N·m
Ambient conditions	
ambient temperature	
during operation	-25 +70 °C
during storage	-40 +80 °C
environmental category during operation acc. to IEC 60721	3M6, 3S2, 3B2, 3C3 (without salt spray), 3K6 (with relative humidity of 10 95%, no condensation in operation permitted)
Installation/ mounting/ dimensions	
fastening method	front panel mounting
of modules and accessories	Front plate mounting
height	33.2 mm
width	9.8 mm
depth	27.7 mm
Certificates/ approvals	
General Product Approval	











Declaration of Conformity

Test Certificates

Marine / Shipping







Marine / Shipping

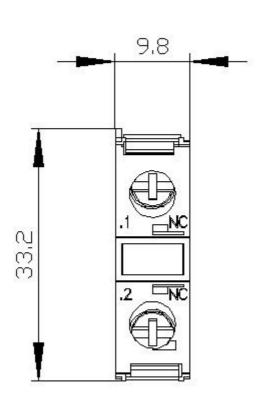
other

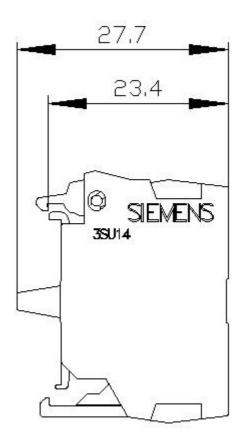


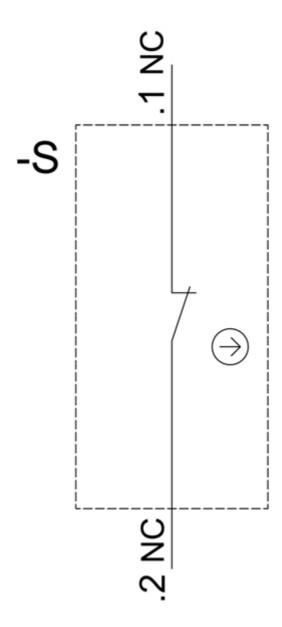




Further information







last modified: 12/18/2020 ☑